

NPBHE CPH Test Prep

User Instructions



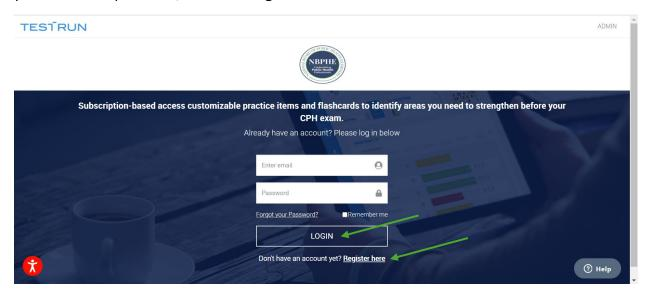
Welcome to the NBPHE CPH Test Prep user guide. This guide goes through how to use the tool.

Contents

Getting Started	2
Account Registration	3
Using the Tool	5
Dashboard	5
Practice Tests	6
Take a Practice Test	6
Review Your Answers	8
Flashcards	10

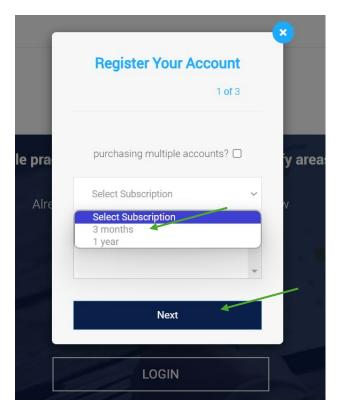
Getting Started

- 1. Visit https://testrun.com/nbphe
- 2. The first time you visit the site, you must click **Register Here**. After that first visit, enter your email and password, then click **Login**.

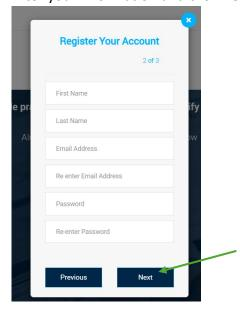


Account Registration

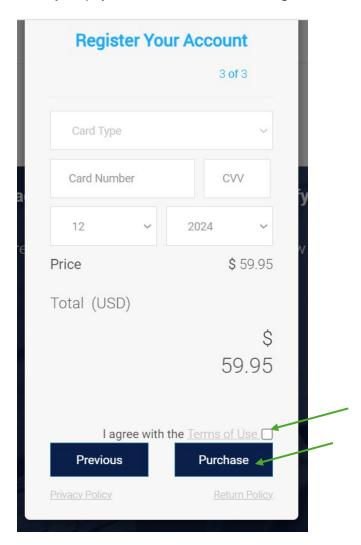
1. After you click on **Register Here**, a pop-up box will appear. Select your subscription type and click **Next**.



2. Enter your information and click **Next**.



3. Enter your payment information, click to agree to the terms of use, and click **Next**.



- 4. You will receive an email from support@testrun.com with your username (email) and password. Check your spam or junk folder if you do not receive an email. If you still do not receive the email, email support@testrun.com.
- 5. Visit https://testrun.com/nbphe and enter your email and password, then click on Login.

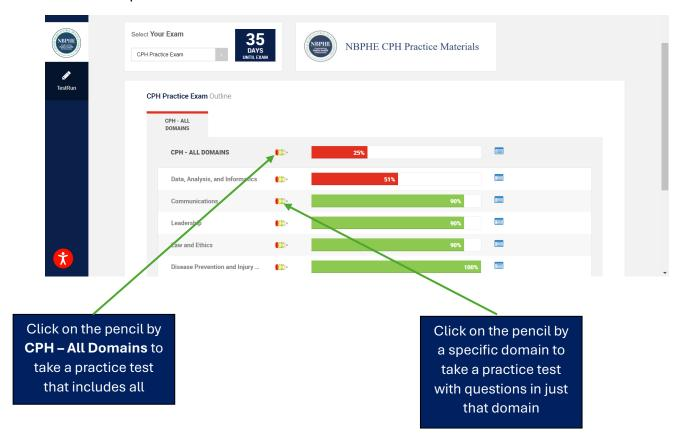
Using the Tool

Dashboard



Practice Tests

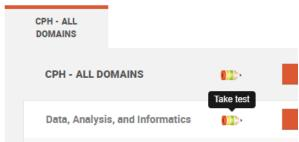
You can take practice tests in all domains or an individual domain.



Take a Practice Test

1. Click on the **Pencil** icon next to the domain you wish to study.

CPH Practice Exam Outline



2. Set the number of questions you want to practice by updating the number of questions in blue.




3. The practice test is automatically set to give you 80 seconds per question. You can turn this off by unclicking the checkbox.



4. Click Start Test.



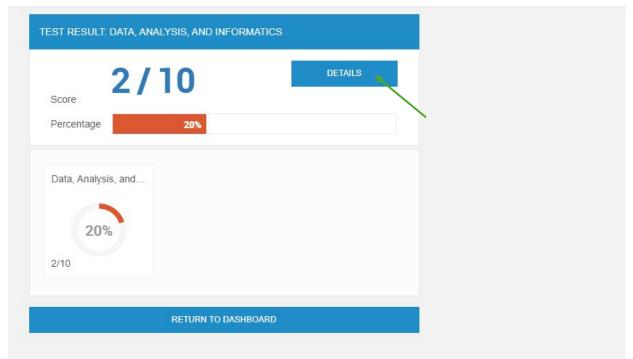
5. Answer the questions. You can bookmark items to go back to and answer at the end. The bookmarked items will appear yellow in your progress bar.



6. When done answering the questions, click **Finish** on the last item. Review your answers and click **Proceed**.

Review Your Answers

1. You will get the results of your practice test. To review the answers and your responses, click on **Details**.



2. To get more information on items, click on **View Details**. This will show the rationale for the correct answer.



3. When you are done reviewing the details, return to the dashboard. **NOTE:** *You cannot return to this page to review the details again.*

4. On the dashboard, you will now see the progress bar. After taking multiple practice tests, you can see your progress by clicking on the progress bar to see how you've improved.

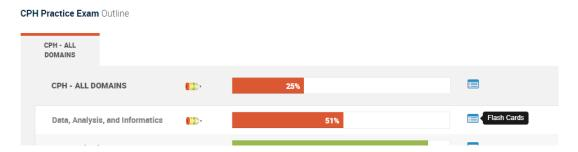
CPH Practice Exam Outline



Flashcards

You can also review all the flashcards or by domain. To review the flashcards:

1. Click on the **Flashcard** icon to the left of the progress bar.



- 2. Review the definition, then click on the definition to reveal the term.
- 3. Once you review it, you can mark the flash card as **Easy**, **Medium**, or **Hard**. Marking the flashcards will allow you to sort and practice the ones you want in the future.



- 4. Click **Next** to review the next flashcard.
- 5. Review all the flashcards in the domain to see how you rated them.



6. After you've marked the flashcards as easy, medium, or hard, you can practice by unchecking the ones you don't want to practice.

